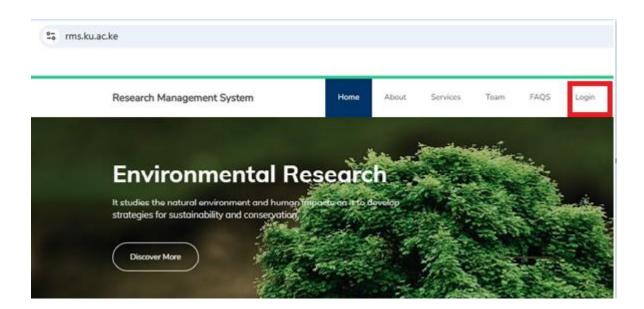


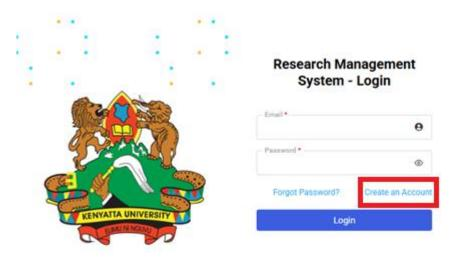
KENYATTA UNIVERSITY

Step 1: Account Registration

1. Visit the site rms.ku.ac.ke. Then, click the "Login" button

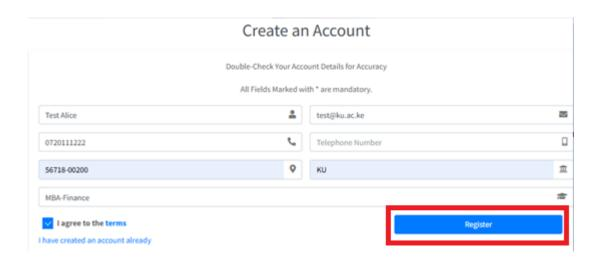


2. Click "Create an Account."

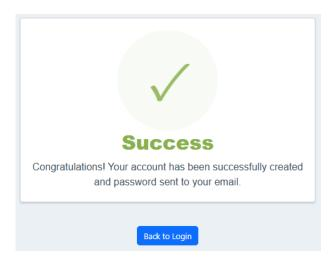




3. Fill in your details, then click "Register."



4. After your account has been successfully registered, login details will be sent to your email. Then, click "Back to Login."





Step 2: User Login

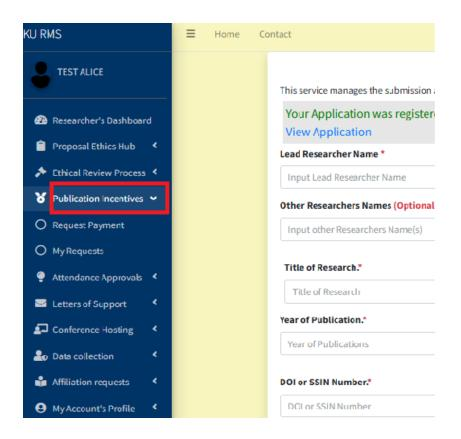
5. Fill in your login details, then click "Login."

NB: Your initial login details were sent to your email after registration. If you have forgotten your login details, click "Forgot Password."



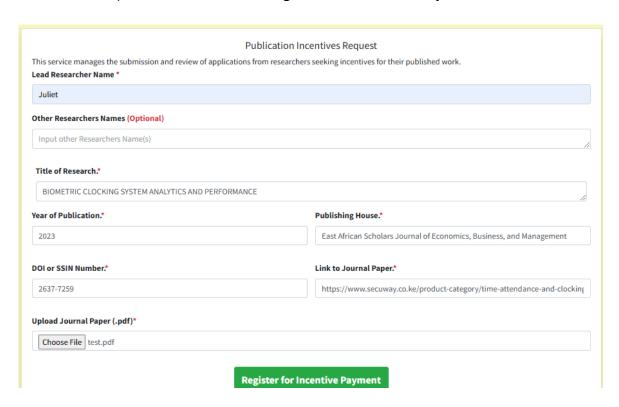
Step 3: Application for Publication Incentives

6. Under the "Public Incentive" tab, click "Request Payment."





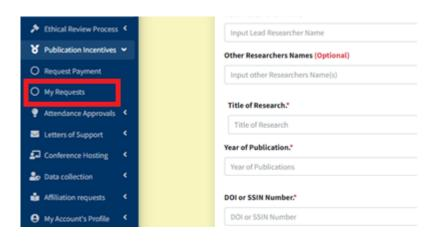
7. Fill in the request form and click "Register for Incentive Payment."



8. A confirmation message will appear on your screen.

You can also view your application under the "My Requests" tab.







For further assistance kindly contact Ext. 3101